

IPES-5408S-X (IP65)

8 10/100TX + 4 10/100/1000T X-coded L2* 8 PoE at/af Industrial Managed Switch

w/ enhanced G.8032 Ring & PTP

- EN50155/61373/45545-2 certified*; Compact size
- IEEE802.3at/af up to 30W per port; PoE management incl. detection and scheduling
- Wide input range from 24V to 110V for IEEE802.3at/af max.80W power budget
- Galvanic isolation between input, PoE and output as well as case(WV model)
- Enhanced G.8032 ring protection < 20ms with easy configuration; Train ring for dynamic coupling ring
- Support PTPv2 two-step <1us, environmental monitoring</p>
- Miss-wiring avoidance; Repowered auto ring restore (node failure protection)
- IP65 housing; User friendly UI, including auto topology drawing; Complete CLI
- Support LACP link aggregation, IGMP v3/router port, DHCP server & DHCP Option82 for Port&VLAN based DHCP distribution, Mac based DHCP server, QoS by VLAN, SSH/SSL, HTTPS, ACL, IPv6, SMS
- N-key configurator** for upgrading, auto back / editable configuration restore without computer















OVERVIEW

Lantech IPES-5408S-X (IP65) is a high performance L2+ (Gigabit uplink) switch with 8 10/100TX(d-coded) + 4 10/100/1000T(x-coded) w/8 PoE 802.3af/at Injectors by M12 provides L2 wire speed and advanced security function for network aggregation deployment. It delivers ITU G.8032 enhanced ring recovery less than 20ms including train coupling ring , enhanced mode for easy configuration, comprehensive QoS, QoS by VLAN, advanced security including ACL L2/L3, SSH/SSL, Mac based DHCP server, DHCP Option 82, DHCP server, IGMPv1/v2/v3/router port, QinQ* (double tag VLAN) which are important features required in train and large network. It also supports Cisco Discovery Protocol (CDP) and LLDP for Ciscoworks to detect the switch info and show on L2 map topology.

PTP IEEE1588 v2 two-step for 4 x GigaT ports

Lantech IPES-5408S-X (IP65) features hardware-based PTP IEEE1588 v2 function which can allow 4 10/100/1000T uplinks to synchronize the network with precise accuracy (under 1µs).

8x 802.3at/af ports w/advanced PoE management

Lantech IPES-5408S-X (IP65) supports IEEE802.3at/af standard which can feed HI-power up to 30W at each PoE port for big power consumption devices like PTZ IP camera, High power wireless AP etc. The advanced PoE management includes PoE detection and scheduling besides the regular PoE per port status. PoE detection can detect if the connected PD is

hang up then restart the PD; PoE scheduling is to allow pre-set power feeding schedule upon routine time table. Per port PoE status can remotely On/Off the power and display information of voltage, current, watt and PoE temperature.

Wide range input voltage from 24V to 110V

The Lantech IPES-5408S-X (IP65) series is designed with wide range power dual input from 24V to 110VDC (WV model) at PoE budget max 80W. The IPES-5408S-X (IP65) also provides \pm 2000V EFT and \pm 6000V ESD protection, which can reduce unstable situation caused by power line and Ethernet.

Galvanic isolation, WV input/ 24V input, High PoE budget

The IPES-5408S-X (IP65/IP65) provides galvanic isolation between DC input and PoE circuit for WV model. The 24V model accept dual DC input from 9.5V~60VDC or single -48VDC

Re-powered ring restoration, Miss-wiring alert, Loop

The IPES-5408S-X (IP65) also embedded several features for stronger and reliable network protection in an easy and intuitive way. When the pre-set ring configuration failed or looped by miss-wiring, Lantech IPES-5408S-X (IP65) is able to alert with the LED indicator. Repowered auto ring restore function (node failure protection) ensures the switches in a ring to survive after power breakout is back. The status can be shown in NMS when

Datasheet Version 1.0



each switch is back. This feature prevents the broken ring and keep ring alive without any re-configuration needed. Loop protection is also available to prevent the generation of broadcast storm when a dumb switch is inserted in a closed loop connection.

Smart DHCP (Port based +DHCP option 82+DHCP option 82 server): Mac based DHCP

DHCP option 82 and relay agent function (port&vlan based DHCP distribution) can offer the same IP address on port base or vlan base where there is need to replace the new device connecting to Lantech switches to avoid any network disruption. The built-in DHCP Option 82 server offers the convenience of police setting on the switch. Mac based DHCP server function assigns an IP address according to its MAC address to include dumb switches in DHCP network.

Optional InstaConfig; Web GUI & CLI; RTC

Lantech InstaConfig software** provides easy configuration for mass deployment. The built-in watchdog design can automatically reboot the switch when cpu is found dead.

The user friendly UI, innovative auto topology drawing and topology demo makes IPES-5408S-X (IP65) much easier to get hands-on. The switch also equips the RTC (real time clock) which can keep track of time always. The complete CLI enables professional engineer to configure setting by command line.

G.8032 <20ms recovery, Train Ring, MSTP, RSTP

Lantech IPES-5408S-X (IP65) features enhanced G.8032 ring which can be self-healed in less than 20ms for ring/chain topologies which covers dynamic coupling ring protection. The innovative auto-Ring configurator (auto mode) can calculate owner and neighbor in one step. The enhanced mode and train mode ring configuration have never been easier. It supports MSTP that allows RSTP over Vlan for redundant links. The train ring& multiple train ring is specially designed for auto coupling topology that is required in train car interchange application. The ITU G.8032 Ring and RSTP can be co-existed in the same switch with different ports for the most flexible protection.

Optional N key auto backup; Exported text file

The configuration file of Lantech IPES-5408S-X (IP65) can be exported in text file so that it can be edited and configured back to switch with ease for mass deployment. The optional N-key configurator offers mass firmware upgrade, auto back up /editable restoration by adjusting the DIP switch.

QoS by VLAN

QoS by VLAN can allow switch to prioritize packets by VLAN tag regardless the devices acknowledge QoS or not in which greatly enhance the bandwidth management in a network.

Event log & message; 2DI + 2DO

In case of event alarm, the IPES-5408S-X (IP65) will immediately send an email & SMS text message to pre-defined addresses as well as SNMP Traps out. It provides 2DI and 2DO while disconnection of the specific port was detected; DO will activate the signal LED to alarm. DI can integrate the sensors for events and DO will trigger the alarm while sending alert information to IP network with email and traps.

Environmental monitoring for inside switch info

The built-in environmental monitoring can detect switch overall temperature, voltage, current and PoE total load where can send the SNMP traps, email and SMS alert when abnormal.

EN50155, 45545-2, 50121-3-2, 61373 certified*

The IPES-5408S-X (IP65) is designed to meet with critical network environment with IP65 aluminum enclosure and M12 connectors for water proof. It passed serious tests under extensive Industrial EMI and Safety standards. With EN45545-2 Fire & Smoke* and EN50155 certification, the IPES-5408S-X (IP65) is best for railway in train/track side, vehicle and mining applications. For more usage flexibilities, IPES-5408S-X (IP65) supports wide operating temperature from -40°C to 75°C.

Optional GigaT bypass

The optional bypass relay is set to bypass the switch to the next one in 4ms when power is off in order to protect the network from crashing. Lantech bypass caters to remain in bypass mode until the switch is completely booting up when power is back to avoid another network lost. The bypass is also activated when detecting the CPU watchdog is ON.

FEATURES & BENEFITS

- 8 10/100TX(d-coded) + 4 10/100/1000T(x-coded) w/8
 PoE 802.3af/at Injectors Industrial Managed IP65
 M12 Switch (Total 12 Ports Switch)
- EN45545-2 Fire & Smoke*, EN50155 and EN61373
 shock/vibration certified
- IEEE802.3at/af feeding power up to 30W per PoE port at 45~60VDC at port 5-12
- PoE management including PoE detection and scheduling for PD (power devices)
- WV model can accept two 9.5V~140V input with PoE budget 80W; 24V model can accept dual 9.5V~60V
 DC input with PoE budget 80W
- Galvanic isolation between input and PoE
- IEEE 1588 PTP v2 two-step (under 1µs) with 4

10/100/1000T

- N-key** configurator for mass firmware upgrade, auto/editable configuration back up and restoration
- Back-plane (Switching Fabric): 9.6Gbps
- 16K MAC address table
- 9KB Jumbo frame supported on all ports
- User friendly UI, auto topology drawing, topology demo, complete CLI for professional setting
- Enhanced G.8032 Ring protection in 20ms < 256 switches
 - Support various ring/chain topologies, including train dynamic coupling ring/ multiple train ring
 - Enhanced G.8032 ring configuration with ease
 - · Auto ring configuration(auto mode) for single

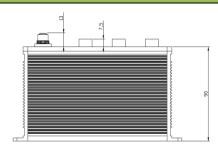


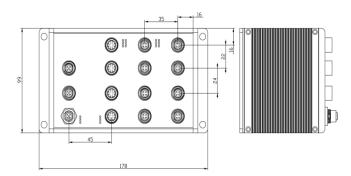
ring

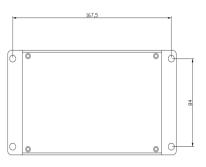
- Co-exist with RSTP on different ports
- Train ring for auto coupling topology
- Provides EFT protection ±2000 VDC for power line.
- Supports ±6000 VDC Ethernet ESD protection
- Built-in RTC (Real Time Clock) to keep track of time
- Supports IEEE 802.1p Class of Service, per port provides 8 priority queues Port base, Tag Base and Type of Service Priority
- IEEE 802.1d STP, IEEE 802.1w RSTP,802.1s MSTP VLAN redundancy
- 4K 802.1Q VLAN, Port based VLAN, GVRP**, QinQ*
- Supports IEEE 802.1ab LLDP, Cisco CDP; LLDP info can be viewed via Web/ Console/ Lantech[™] InstaConfig**/ Lantech[™] InstaView**
- DHCP server / client / DHCP Option 82 relay / DHCP Option 82 server for Port&Vlan based DHCP distribution
- Mac based DHCP server to assign IP address that includes dumb switches in DHCP network
- Bandwidth Control
 - Ingress packet filter and egress rate limit
 - Broadcast/multicast packet filter control
- Miss-wiring avoidance
 - LED indicator
 - Email, traps, or SMS notification
- Repowered auto ring restore
 - Ensure the switches in a ring to survive after power breakout is back
 - The status can be shown in NMS when each switch is back
- TFTP/HTTP firmware upgrade; LantechTM

- InstaConfig** for multiple upgrade
- System Event Log, SMTP Email alert, SMS mobile (text) and SNMP Trap for alarm support; 32 RMON counters
- Security
 - SSL/SSH/ACL L2&L3
 - Port Security: MAC address entries/Filter/MAC-Port binding
 - IP Security: IP address security management to prevent unauthorized intruder.
 - Management access control with priority
 - Login Security: IEEE802.1X/RADIUS
 - HTTPS for secure access to the web interface
- Static multicast forwarding forward reversed IGMP flow (MVR) with multicast packets binding with ports for IP surveillance application
- Multicast static route for non- IGMP camera to prevent flooding; IGMP router port to assign query in ring and for reversed multicast video flow
- IGMPv1,v2,v3 with Query mode for multimedia; GMRP**
- Watchdog design to auto reboot switch CPU is found dead
- Built-in environmental monitoring for system input voltage, current, ambient temperature
- Supports DIDO (Digital Input/Digital Output)
- IP65 aluminum housing with DIN rail** and wall mount design
- Bypass protection** Bypass failed switch caused by power failure of switch to protect network intactness

DIMENSIONS (unit=mm)









SPECIFICATION

SPEC	IFICATION		
Hardware	Specification		CE EN61000-4
Standards	IEEE 802.3 10Base-T Ethernet	Stability	IEC56068-2-32
	IEEE 802.3u 100Base-TX	Testing	Vibration)
	IEEE802.3z Gigabit fiber	MTBF	229,174 hrs
	IEEE802.3x Flow Control and Back Pressure	Certifications&	EN50155/EN50
	IEEE802.3ad Port trunk with LACP	report*	EN45545-2 R2
	IEEE802.1d Spanning Tree	101	NF X70-100-1
	IEEE802.1w Rapid Spanning Tree IEEE802.1s Multiple Spanning Tree	Warranty	5 years
	IEEE 802.3ad Link Aggregation Control Protocol		Specifica
	(LACP)	Management	SNMP v1 v2c,
	IEEE 802.1AB Link Layer Discovery Protocol (LLDP)	SNMP MIB	RFC 1215 Trap
	IEEE 802.1X User Authentication (Radius)		RFC 1213 MIB RFC 1158 MIB
	IEEE802.1p Class of Service		RFC 1157 SNN
	IEEE802.1Q VLAN Tag		RFC 1493 Brid
	IEEE802.3at/af Power over Ethernet		RFC 1573 IF N
Switch	Back-plane (Switching Fabric): 9.6Gbps		RFC 2544 VLA
Architecture	Packet throughput ability (Full-Duplex): 23.8Mpps		Partial RFC 16
	@64bytes		Partial RFC 17
Transfer Rate	14,880pps for Ethernet port		RFC 2544 Q-B
	148,800pps for Fast Ethernet port		RFC 2790 Hos
ODLI	1,488,000pps for Gigabit Fiber Ethernet port		LLDP MIB*
CPU Mac Address	Marvell 800Mhz 16K MAC address table		RSTP MIB* Private MIB
Jumbo frame		ITU G.8032	
Connectors	9KB on all ports 10/100TX: 8 x ports M12 4-pole D-coded with Auto	110 G.6032	Support ITU G.
Connectors	MDI/MDI-X function		than 20ms for s
	10/100/1000T: 4 x ports M12 8-pole X-coded with Auto		Support various
	MDI/MDI-X function		Includes train d
	RS-232 connector: 1 x M12 5-pole A-coded		Enhanced G.80
	Power Input connector: 1 x M23 5-pole A-coded		Co-exist with R
	DIDO: 1 x M12 5-pole A-coded		Train mode for configuration
Network Cable	10Base-T: 2-pair UTP/STP Cat. 3, 4, 5/ 5E/ 6 cable	PoE	1. PoE D
	EIA/TIA-568 100-ohm (100m)	Management	restar
	100Base-TX: 2-pair UTP/STP Cat. 5/ 5E/ 6 cable	management	2. PoE S
	EIA/TIA-568 100-ohm (100m)		time ta
	1000Base-TX: 2-pair UTP/STP Cat. 5/ 5E/ 6 cable		3. On/ O
Bypass	EIA/TIA-568 100-ohm (100m) High-speed optical switching (<4ms)	PTP v2	Support hardwa
Protection**	Minimal insertion loss (Max 1.6dB as Bypass Mode)		to End (2-step)
Protocol	CSMA/CD		Transparent Cl
LED	Per unit: Power 1 (Green), Power 2 (Green), P-Fail	User friendly	■ Auto t
	(Red)	UI	■ Topolo
	Ethernet port: Link/Activity (Green), PoE (Green);		■ Auto o
DI/DO	2 Digital Input (DI):		single ■ Comp
	Level 0: -30~2V / Level 1: 10~30V	Port Trunk	LACP Port Trur
	Max. input current:8mA	with LACP	
	2 Digital Output(DO): Open collector to 40 VDC, 200mA		members
Operating	5% ~ 95% (Non-condensing)	LLDP	Supports LLDP identification ar
Humidity		CDP	Cisco Discover
Operating	-40°C~75°C / -40°F~154°F	Environmental	System status
Temperature	4000 0500 / 4005 40505	Monitoring	temperature to
Storage	-40°C~85°C / -40°F~185°F	- mormorning	abnormal statu
Temperature	Dual 9.5~140VDC for PoE feeding & data (WV model)	VLAN	Port Based VL
Power Supply	Dual 9.5~140VDC for PoE feeding & data (WV model) Dual 9.5~60VDC or single -48V for24V model		IEEE 802.1Q T
PoE Budget	80W for WV input		4K, VLAN ID ca
PoE pin	M12 port # 1~#8 support IEEE 802.3at/af End-point,		GVRP** (256 G
assignment	Alternative A mode. Per port provides 30W PoE at/15W	IPv6/4	Present
	PoE af	Spanning Tree	Supports IEEE
Power	Without PoE: Max.17W		Rapid Spannin
Consumption	With PoE: Max. 29W		Tree
Case	IP65 model: Aluminum case	Quality of	The quality of s
Dimension	178mm(W)x99mm(H)x103mm(D)	Service	Type of service
Weight	1.0kgs		Points - DSCP
Installation	DIN Rail** and Wall Mount Design	Class of	Support IEEE8
EMI & EMS	FCC Class A,	Service	8 priority queue
	CE EN61000-6-2, CE EN61000-6-4, CE EN61000-4-2,	QoS by VLAN	Tagged QoS by
	CE EN61000-4-3, CE EN61000-4-4, CE EN61000-4-5,	IP Security	Supports 10 IP

	CE EN61000-4-6, CE N61000-4-8, EN61000-4-11	
Stability	IEC56068-2-32 (Free fall), EN61373 (Shock and	
Testing	Vibration)	
MTBF	229,174 hrs	
Certifications&	EN50155/EN50121-3-2/EN50121-4 Certificate	
report*	EN45545-2 R24/R25 (EN ISO 4589-2, EN ISO 5659-2,	
10/	NF X70-100-1 & 2) Fire & Smoke Certificate	
Warranty	5 years Specification	
	Specification	
Management	SNMP v1 v2c, v3/ Web/Telnet/CLI	
SNMP MIB	RFC 1215 Traps MIB,	
	RFC 1213 MIBII RFC 1158 MIBII	
	RFC 1156 MIBII RFC 1157 SNMP MIB,	
	RFC 1493 Bridge MIB,	
	RFC 1573 IF MIB	
	RFC 2544 VLAN MIB,	
	Partial RFC 1643 EtherLike,	
	Partial RFC 1757 RMON,	
	RFC 2544 Q-Bridge MIB; Bridge MIB,P-Bridge MIB*	
	RFC 2790 Host Resource MIB	
	LLDP MIB*	
	RSTP MIB*	
ITU C 8000	Private MIB	
ITU G.8032	Support ITU G.8032 v2/2012 for Ring protection in less	
	than 20ms for self-heal recovery (basic mode)	
	Support various ring/chain topologies	
	Includes train dynamic coupling ring	
	Enhanced G.8032 ring configuration with ease	
	Co-exist with RSTP on different ports	
	Train mode for auto coupling ring/multiple train ring	
D-E	configuration	
PoE Management	PoE Detection to check if PD is hang up then restart the PD	
Management	PoE Scheduling to On/OFF PD upon routine	
	time table	
	On/ Off, voltage, current, watts, temperature	
PTP v2	Support hardware-based IEEE1588 PTPv2 in 1µs, End	
	to End (2-step) and Peer to Peer (2-step) modes in	
	Transparent Clock, 4 10/100/1000T	
User friendly	 Auto topology drawing 	
UI	■ Topology demo	
	 Auto configuration for G.8032(auto mode) for 	
	single ring	
	■ Complete CLI for professional setting	
Port Trunk	LACP Port Trunk: 8 Trunk groups/Maximum 8 trunk	
with LACP	members	
LLDP	Supports LLDP to allow switch to advise its	
CDD	identification and capability on the LAN	
CDP	Cisco Discovery Protocol for topology mapping	
Environmental	System status for input voltage, current and ambient temperature to be shown in GUI and sent alerting if any	
Monitoring	abnormal status	
VLAN	Port Based VLAN	
	IEEE 802.1Q Tag VLAN (256 entries)/ VLAN ID (Up to	
	4K, VLAN ID can be assigned from 1 to 4096.)	
	GVRP** (256 Groups)**, QinQ*	
IPv6/4	Present	
Spanning Tree	Supports IEEE802.1d Spanning Tree and IEEE802.1w	
	Rapid Spanning Tree, IEEE802.1s Multiple Spanning	
	Tree	
Quality of	The quality of service determined by port, Tag and IPv4	
Service	Type of service, IPv4 Differentiated Services Code	
Ola sa e	Points - DSCP	
Class of	Support IEEE802.1p class of service, per port provides	
Service	8 priority queues	
QoS by VLAN	Tagged QoS by VLAN for all devices in the network	
IP Security	Supports 10 IP addresses that have permission to	



	access the switch management and to prevent	
	unauthorized intruder.	
Login Security	Supports IEEE802.1X Authentication/RADIUS	
Port Mirror	Support 3 mirroring types: "RX, TX and Both packet"	
Network	Support 10 IP addresses that have permission to	
Security	access the switch management and to prevent	
	unauthorized intruder.	
	802.1X access control for port based and MAC based	
	authentication/MAC-Port binding	
	Management access control with priority	
	256 Policy based Access Control List	
	SSL/ SSH for Management	
	HTTPS for secure access to the web interface	
	TACACS+ for Management Authentication*	
IGMP	Support IGMP snooping v1,v2,v3; Supports IGMP static	
	route; 256 multicast groups; IGMP router port ; IGMP	
	query; GMRP**	
MVR	Static multicast forwarding forward reversed IGMP flow	
	(MVR) with multicast packets binding with ports for IP	
	surveillance application	
Bandwidth	Support ingress packet filter and egress packet limit.	
Control	The egress rate control supports all of packet type.	
	Ingress filter packet type combination rules are	
	Broadcast/Multicast/Flooded Unicast packet,	
	Broadcast/Multicast packet, Broadcast packet only and	
	all types of packet.	
	The packet filter rate can be set an accurate value	
	through the pull-down menu for the ingress packet filter	
	and the egress packet limit.	
RTC	Built-in Real Time Clock to keep track of time always	
Flow Control	Supports Flow Control for Full-duplex and Back	
	Pressure for Half-duplex	
System Log	Supports System log record and remote system log	
	server	
SMTP/Text	Supports SMTP Server and 8 e-mail accounts for	
SMS	receiving event alert; can send SMS text alert via	
	mobile	

Protection	Miss-wiring avoidance Repowered auto ring restore Loop protection	
SNMP Trap	Up to 10 trap stations; trap types including:	
DHCP	Provide DHCP Client/ DHCP Server/DHCP Option 82/ DHCP Option 82 server/ Port based&VLAN based DHCP distribution (DHCP relay agent)	
Mac based DHCP Server	Assign IP address by Mac that can include dumb switch in DHCP network	
DNS	Provide DNS client feature and support Primary and Secondary DNS server.	
SNTP	Supports SNTP to synchronize system clock in Internet	
Firmware Update	Supports TFTP firmware update, TFTP backup and restore; HTTP firmware upgrade; Lantech TM InstaConfig** for multiple upgrade	
N-Key	RJ45 dongle for firmware upgrade, auto / editable	
Configurator**	configuration backup/restoration	
Configuration upload and download	Supports text configuration file for system quick installation	
IfAlias	Each port allows an alphabetic string of 128-byte assigned as its own unique name via the SNMP or CLI interface	

*Future release **Optional

ORDERING INFOMATION

All model packages include M12 caps and wall mount bracket. All standard models are non-coating, optional coating models are available with –C model name.

■ IPES-5408S-X-WV-65......P/N: 8356-83629

8 10/100TX PoE at/af up to 30W + 4 10/100/1000T X-coded PTP $L2^+$ Managed Industrial PoE M12 IP65 Switch; 9.5V~140V dual input; -40°C to 75°C

■ IPES-5408S-X-WV-65-B......P/N: 8361-83629

8 10/100TX PoE at/af up to 30W + 4 10/100/1000T X-coded PTP $L2^{+}$ Managed Industrial PoE M12 IP65 Switch; 9.5~140V dual input; -40°C to 75°C; 1 pair bypass protection

■ IPES-5408S-X-24V-65......P/N: 8356-83729

8 10/100TX PoE at/af up to 30W + 4 10/100/1000T X-coded PTP $L2^+$ Managed Industrial PoE M12 IP65 Switch; 9.5V~60V dual input; -40°C to 75°C

■ IPES-5408S-X-24V-65-B.....P/N: 8361-83729

8 10/100TX PoE at/af up to 30W + 4 10/100/1000T X-coded PTP $L2^+$ Managed Industrial PoE M12 IP65 Switch; 9.5~60V dual input; -40°C to 75°C; 1 pair bypass protection

■ N-key Configurator......P/N: 8850-100

RJ45 connector dongle for firmware upgrade, auto/editable configuration backup and restoration; -20°C to 56°

OPTIONAL ACCESSORIES

M12/M23 Connector / Cable

■ ECONM12-5P(F)70CM CABLE M12 power cable 90 degree angle, 70cm, 5 pin
■ ECAB124030MJS 4 Pin M12 RJ45 Male 3 Meters; STP Cable

■ ECABM12X83MSTP 8 Pin M12 X-coded RJ45 Male 3 METER, STP CABLE w/ Shielding

Lantech Communications Global Inc.

www.lantechcom.tw info@lantechcom.tw

© 2015 Copyright Lantech Communications Global Inc. all rights reserved.

The revise authority rights of product specifications belong to Lantech Communications Global Inc.

Lantech may make changes to specification and product descriptions at anytime, without notice.