

TGS-L5408MGTA

8 10/100/1000T + 4 1G/2.5G Copper EN50155 OS3 Managed Ethernet

Switch w/ Enhanced G.8032 Ring, PXE; WVI input

- Total 8 10/100/1000T + 4 1G/2.5G Copper Ethernet Switch
- Enhanced G.8032 ring protection < 20ms for single ring. Supports enhanced mode and basic mode; Enhanced G.8032 ring covers multicast packets; MSTP 8 MSTI /RSTP; support MRP ring
- Support PXE to verify switch firmware with the latest or certain version on server
- Miss-wiring avoidance & node failure protection
- User friendly UI, including auto topology drawing; Complete CLI



- Protocol based VLAN; IPv4 Subnet based VLAN
- Enhanced Environmental Monitoring for temp., actual input voltage, current & total power load
- Optional smart bypass on 1G/2.5G Copper ports in case of power failure, CPU hang (up to two pairs bypass)
- IP54 aluminum enclosure
- USB port to upload & download the configuration file
- Dual power input 16.8V~137.5V with galvanic isolation between input power and system
- Factory reset pin to restore to factory default setting
- Inrush current protection
- Optional L3Lite or IEEE61375-2-5 TBN features to be upgradable
- Wide range operation temperature: -40~70C/-40~158F

























OVERVIEW

Lantech TGS-L5408MGTA is a high performance OS3 Ethernet switch with 8 10/100/1000T + 4 1G/2.5G Copper ports which provides advanced security function for network aggregation deployment. It delivers ITU G.8032 enhanced ring recovery less than 20ms in single ring while also supports enhanced mode with easy configuration. The comprehensive QoS. advanced security including INGRESS ACL L2/L3, TACACS+, SSH v2/SSL and Mac based DHCP server, DHCP Option 82, DHCP server, IGMPv1/v2/v3/router port are supported and also required in large network. It also supports10K Jumbo frames.

Miss-wiring avoidance, node failure protection, Loop protection

The TGS-L5408MGTA also embedded several features for strong and reliable network protection in an easy and intuitive way. When the pre-set ring configuration failed or looped by miss-wiring, Lantech TGS-L5408MGTA is able to alert with the LED indicator and disable ring automatically.

Node failure protection ensures the switches in a ring to survive after power breakout is back. The status can be shown in NMS when each switch is back.

Loop protection is also available to prevent the generation of broadcast storm when a dumb switch is inserted in a closed loop connection.

DHCP option 82 & Port based, Mac based DHCP, Option66, IPv6 DHCP server

DHCP server can assign dedicated IP address by MAC or by port, (Port based for single switch) it also can assign IP address by port for multiple switches with single DHCP option82 server. DHCP Option66 server can offer IP address of TFTP server to DHCP client for VOIP application. Basic IPv6 DHCP service can be supported.

Support PXE to verify switch firmware with the latest or certain version

The switch can check its firmware version during booting time via PXE protocol. If switch finds any newer version, it will upload automatically.

User friendly GUI, Auto topology drawing

The user-friendly UI, innovative auto topology drawing and topology demo makes TGS-L5408MGTA much easier to get hands-on. The complete CLI enables professional engineer to configure setting by command line.

Built-in IEC 61375-3-4 ECN (Ethernet Consist Network) to work with IEC61375-2-5 TBN

Lantech OS3 Ethernet switches comply with IEC 61375-3-4 (ECN) standard. The support of Ethernet Consist Network

Datasheet Version 1.0 www.lantechcom.tw | info@lantechcom.tw



allows interconnection between end devices located in single consist of train and interoperability with IEC61375-2-5 (TBN).

Enhanced Storm control*

Storm control prevents traffic on a LAN from being disrupted by a broadcast, multicast, or unicast storm on one of the physical interfaces and the detection is more precise and reaction is more efficient

Optional L3Lite/L3/ETBN to be upgradable

Lantech OS3 are optional upgradable to L3 Lite/ L3 or ETBN communication protocols for future expansion. The optional L3Lite includes editable routing table, VRRP, Router-on-a-stick, Inter- VLAN routing. Optional ETBN complies with IEC61375-2-5 ETBN for Train Backbone Network.

QinQ, QoS and GVRP supported

It supports the QinQ, QoS and GVRP for large VLAN segmentation.

Enhanced G.8032 ring, 8 MSTI MSTP; MRP ring

Lantech TGS-L5408MGTA features enhanced G.8032 ring which can be self-healed in less than 20ms for single ring topology protection covering multicast packets. It also supports various ring topologies that covers enhanced ring and basic ring by easy setup than others. It supports MSTP that allows RSTP over VLAN for redundant links with 8 MSTI.

MRP (Media Redundancy Protocol) can be supported for industrial automation networks.

Protocol based VLAN; Subnet based VLAN

The protocol-based VLAN processes traffic based on protocol. It filters IP traffic from nearby end-stations using a particular protocol such as IP, IPX, ARP or other Ethernet-types in a Hex value. Subnet based VLANs group traffics into logical VLANs based on the source IP address and IP subnet.

The above features can help to build VLAN in the network mixed with managed and un-managed switch as to define packets to which VLAN group based on protocol or subnet.

IGMPv3, GMRP, router port, MLD Snooping, static multicast forwarding and multicast Ring protection

The unique multicast protection under enhanced G.8032 ring can offer immediate self-recovery instead of waiting for IGMP table timeout. It also supports IGMPv3, GMRP, router port, MLD snooping and static multicast forwarding binding by ports for video surveillance application.

Editable configuration file; USB port for upload/download configuration

The configuration file of Lantech TGS-L5408MGTA can be exported and edited with word processor for the following switches to configure with ease.

The USB port can upload/download the configuration from/to USB dongle.

Event log & message; 2 DI + 2DO; Factory default pin

TGS-L5408MGTA provides 2DI and 2DO. When disconnection of the specific port was detected; DO will activate the signal LED to alarm. DI can integrate the sensors for events and DO will trigger the outside alarm and switch will send alert information to IP network with email and traps.

The factory reset pin can restore the setting back to factory default.

Enhanced environmental monitoring for switch inside information

The enhanced environmental monitoring can detect switch real overall temperature, total power load, actual input voltage and current where can send the SNMP traps alert when abnormal.

Optional smart bypass protection on dual 1G/2.5G copper ports**

The bypass relay is set to bypass the switch to the next one when power is off to prevent network disruption. Lantech bypass caters to remain in bypass mode until the switch is completely booting up when power is back to avoid another network lost. Optional smart bypass (up to two pairs bypass) can be activated when switch encounters power failure or CPU hang. (-BT/-BBT model)

Dual WVI input powers and Inrush current protection

The TGS-L5408MGTA WVI model accept 16.8~137.5VDC dual input with galvanic protection.

A voltage which can be minimal 0,5 Un nominal voltage (when Vin \ge 36V) and/or a voltage which can be maximal 1,5 Un nominal voltage for more than 1000 consecutive ms (one second).

The inrush current on initial power up can be limited lower than 10×10^{-2} x nominal current and for less than 1ms.

EN50155, EN45545-2; EN61373 compliance; High ESD protection

TGS-L5408MGTA passed serious tests under extensive Industrial EMI and Safety standards. With EN45545-2 Fire & Smoke and EN50155 verification, the TGS-L5408MGTA is best switch for railway on-board/track side, vehicle and mining applications. For more usage flexibilities, TGS-L5408MGTA supports wide operating temperature from -40°C to 70°C. (85°C operation for 10min.)



FEATURES & BENEFITS


- 8 10/100/1000T X-coded + 4 1G/2.5G Copper OS3
 Ethernet Switch (Total 12 Ports Switch)
- Dual WVI input (16.8V~137.5VDC)
- Galvanic isolation from power input/Ethernet ports to system 1.5KV
- Back-plane (Switching Fabric): 26Gbps
- 16K MAC address table
- 10KB Jumbo frame
- User friendly UI, auto topology drawing, topology demo, complete CLI for professional setting
- Enhanced G.8032 Ring protection in 20ms for single ring
 - Support various ring/chain topologies, including enhanced ring & basic ring
 - Enhanced G.8032 ring configuration with ease
 - Cover multicast and data packets protection
- Supports IEEE 802.1p Class of Service, per port provides 8 priority queues Port base, Tag Base and Type of Service Priority
- IEEE 802.1d STP, IEEE 802.1w RSTP,802.1s MSTP VLAN redundancy with 8 MSTI
- 4K 802.1Q VLAN, Port based VLAN, GVRP, QinQ, QoS
- Subnet VLAN and protocol VLAN
- Supports IEEE 802.1ab LLDP, Cisco CDP; LLDP info can be viewed via Web/ Console
- Support PXE to verify switch firmware with the latest or certain version
- DHCP server / client / DHCP Option 82 relay / DHCP
 Option 82 server; Port based DHCP server; DHCP
 Option 66; Basic IPv6 DHCP server
- Mac based DHCP server to assign IP address in DHCP network
- Bandwidth Control
 - Ingress packet filter and egress rate limit
 - Broadcast/multicast packet filter control
- Miss-wiring avoidance
 - LED indicator
- Node failure protection
 - Ensure the switches in a ring to survive after power breakout is back
 - The status can be shown in NMS when each switch is back
- System Event Log, SMTP alert and SNMP Trap for

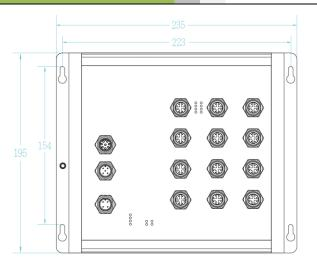
alarm support


- Security
 - SSL/SSH v2/INGRESS ACL L2/L3
 - MAC address table: MAC address entries/Filter/static MAC-Port binding
 - Remote Admin: IP address security
 management to prevent unauthorized intruder
 - TACACS-
 - Login Security: IEEE802.1X/RADIUS
 - HTTPS for secure access to the web interface
- Static multicast forwarding forward reversed IGMP flow with multicast packets binding with ports for IP surveillance application
- IGMP router port for Multicast protection
- IGMPv1,v2,v3 with Query mode for multi media
- MLD Snooping for IPv6 Multicast stream
- Dual image firmware support
- Factory reset pin to restore setting to factory default
- Enhanced environmental monitoring for system actual input voltage, current, ambient temperature and total power load
- Supports 2DI/2DO (Digital Input/Digital Output)
- Configuration backup and restoration
 - Supports editable configuration file for system quick installation
 - USB port for upload/download the config
- TFTP/HTTP firmware upgrade
- Wide operation temperature: -40C~70C/-40F~158F (85°C operation for 10min.)
- EN45545-2 Fire & Smoke, EN50155 and EN61373 shock/vibration verification
- Inrush current protection
- Optional smart bypass (up to two pairs bypass) (-BT/-BBT model)
- Built-in IEC 61375-3-4 ECN (Ethernet Consist Network) to work with IEC61375-2-5 TBN
- Diagnostic including Ping / ARP table / DDM information
- Enhanced Storm Control*
- Optional L3Lite/L3/ETBN to be upgradable
- IP54 aluminum housing with wall mount design




DIMENSIONS (unit=mm)









SPECIFICATIONS

Hardware Specification		
Standards	IEEE802.3 10Base-T Ethernet	
	IEEE802.3u 100Base-TX	
	IEEE802.3ab 1000Base-T	
	IEEE802.3x Flow Control and Back Pressure	
	IEEE802.3ad Port trunk with LACP	
	IEEE802.1d Spanning Tree	
	IEEE802.1w Rapid Spanning Tree	
	IEEE802.1s Multiple Spanning Tree	
	IEEE802.3ad Link Aggregation Control Protocol	
	(LACP)	
	IEEE802.1AB Link Layer Discovery Protocol (LLDP)	
	IEEE802.1X User Authentication (Radius)	
	IEEE802.1p Class of Service	
	IEEE802.1Q VLAN Tag	
Switch	Back-plane (Switching Fabric): 26Gbps	
Architecture		
Mac Address	16K MAC address table	
Jumbo frame	10KB	
Connectors	10/100/1000T: 8 x M12 8-pole X-coded with	
	Auto MDI/MDI-X function	
	1G/2.5G Dual Speed Copper: 2 x M12 8-pole X-	
	coded with Auto MDI/MDI function	
	Power Input connector: 1 x M12 4-pole Male A-coded	
	Reset/Console/USB: 1 x M12 8-pole X-coded	
	DIDO: 1 x M12 5-pole X-coded	
Network Cable	10Base-T: 2-pair STP Cat. 3, 4, 5/ 5E/ 6 cable	
	EIA/TIA-568 100-ohm (100m)	
	100Base-TX: 2-pair STP Cat. 5/ 5E/ 6 cable;	
	EIA/TIA-568 100-ohm (100m)	
	1000Base-T: 4-pair STP Cat5E/6 cable	
LED	Per unit: Power 1 (Green), Power 2 (Green),	
	FAULT (Red); RM(Green)	
	10/100/1000T Ethernet port: Link/Activity	
	(Green)	
	1G/2.5G copper: Link/Act (Yellow)	
DI/DO	2 Digital Input (DI):	
	Level 0: -30~2V / Level 1: 10~30V	

	Max. input current:8mA
	2 Digital Output (DO): Open collector to 40
	VDC, 200mA
Operating	5% ~ 95% (Non-condensing)
Humidity	
Operating	-40°C~70°C / -40°F~158°F (85°C operation for
Temperature	10min.)
Storage	-40°C~85°C / -40°F~185°F
Temperature	
Power Supply	Dual DC input, 16.8VDC~137.5VDC
Power	max. 30.9W
Consumption	
Dimensions	IP54 model: Aluminum case
	235mm(W)x195mm(H)x89.5mm(D)
Weight	4.8kgs
Installation	Wall Mount Design
EMI & EMS	FCC Part 15 Class A,
	IEC/EN61000-6-2
	CE EN55032 Class A
	CE EN55024
	CE EN61000-4-2 (ESD) Level 3
	CE EN61000-4-3 (RS) Level 3
	CE EN61000-4-4 (EFT) Level 3
	CE EN61000-4-5 ED3 (Surge) Level 3
	CE EN61000-4-5 ED3 (Surge) Level 3 CE EN61000-4-6 (CS) Level 3
	` '
	CE EN61000-4-8 (Magnetic field) Level 3
Verifications	EN50155/EN50121-3-2/EN50121-4/IEC61373;
	EN55032; EN45545-2 R13/R22/R23/R24/R25
	(EN ISO 4589-2, EN ISO 5659-2, NF X70-100-1
	& 2) Fire & Smoke verification
Stability Testing	EN61373 (Shock and Vibration)
MTBF	TBC (standards: IEC 62380)
Warranty	5 years
Bypass**	Two pairs bypass module on 1G/2.5G copper
	ports to pass to next switch in case of power
C = {4= 0	failure and CPU hang
Software S	pecification
Management	SNMP v1 v2c, v3/ Web/Telnet/CLI



SNMP MIB	RFC 1213 MIBII
	RFC 1158 MIB
	RFC 1157 SNMP MIB,
	RFC 1493 Q-Bridge MIB* RFC 1573 IF MIB
	RFC 1973 IF IMIB RFC 2674 Q-Bridge MIB*
	RFC 2819 RMON MIB
	Private MIB
ITU G.8032	Support ITU G.8032 for Ring protection in less
	than 20ms for self-heal recovery (single ring
	enhanced mode)
	Support basic single ring & enhanced ring
	Enhanced G.8032 ring configuration with ease
User friendly UI	Cover multicast & data packets protection Auto topology drawing
Oser menuly of	Topology demo
	■ Complete CLI for professional setting
Port Trunk with	LACP Port Trunk: 8 Trunk groups
LACP	Supports LLDP to allow switch to advise its
	identification and capability on the LAN
CDP	Cisco Discovery Protocol for topology mapping
Enhanced Environmental	System status for actual input voltage, current, total power load and ambient temperature to be
Monitoring	shown in GUI and sent alerting if any abnormal
	status
VLAN	Port Based VLAN
	IEEE 802.1Q Tag VLAN (256 entries)/ VLAN ID (Up to 4K, VLAN ID can be assigned from 1 to
	4096)
	GVRP, QinQ, QoS
	Protocol based VLAN IPv4 Subnet based VLAN
Spanning Tree	Supports IEEE802.1d Spanning Tree and
	IEEE802.1w Rapid Spanning Tree, IEEE802.1s
Quality of Service	Multiple Spanning Tree 8 MSTI The quality of service determined by port, Tag
Quality of Colvido	and IPv4 Type of service, IPv4 Differentiated
	Services Code Points - DSCP
Class of Service	Support IEEE802.1p class of service, per port
Remote Admin	provides 8 priority queues Supports 10 IP addresses that have permission
Remote Admin	to access the switch management and to
	prevent unauthorized intruder
Login Security	Supports IEEE802.1X Authentication/RADIUS
Port Mirror	Support 3 mirroring types: "RX, TX and Both packet"
Network Security	Support 10 IP addresses that have permission
	to access the switch management and to
	prevent unauthorized intruder.
	802.1X access control for port based and MAC
	based authentication/static MAC-Port binding
	Ingress ACL L2/L3
	SSL/SSH v2 for Management
	HTTPS for secure access to the web interface
	TACACS+ for Authentication
IGMP	Support IGMP snooping v1,v2,v3; Supports
	IGMP static route; 1024 multicast groups; IGMP
MID Consider	router port ; IGMP query; GMRP
MLD Snooping	Support IPv6 Multicast stream
Static multicast	Static multicast forwarding forward reversed
forwarding	IGMP flow with multicast packets binding with ports for IP surveillance application
Bandwidth	Support ingress packet filter and egress* packet
Danamatii	Tarrain mgrood packet into and ogrood packet

Control	limit.
	The egress* rate control supports all of packet type.
	Ingress filter packet type combination rules are
	Broadcast/Multicast/Flooded Unicast packet,
	Broadcast/Multicast packet, Broadcast packet
	only and all types of packet.
	The packet filter rate can be set an accurate
	value through the pull-down menu for the
	ingress packet filter and the egress* packet
Flow Control	limit.
Flow Control	Supports Flow Control for Full-duplex and Back Pressure for Half-duplex
System Log	Supports System log record and remote system
Cystem Log	log server
Protection	■ Miss-wiring avoidance
	■ Node failure protection
	■ Loop protection
SNMP Trap	Up to 5 trap stations; trap types including:
	Device cold start
	 Authorization failure
	Port link up/link down
	DI/DO open/close
	Typology change (ITU ring)
	Power failure
	Environmental abnormal
PXE	PXE to verify switch firmware with the latest or
BUIDE	certain version
DHCP	Provide DHCP Client/ DHCP Server/DHCP Option 82/Port based DHCP; DHCP Option 66;
	basic IPv6 DHCP server
Mac based	Assign IP address by Mac in DHCP network
	7.65 girli dadicos sy mas in 21161 hetwork
DHCP Server DNS	Provide DNS client feature and can set Primary
DNO	and Secondary DNS server
NTP/SNTP	Supports NTP/SNTP to synchronize system
	clock in Internet
Firmware Update	Supports TFTP firmware update, TFTP backup
	and restore; HTTP firmware upgrade
Configuration	Supports editable configuration file for system
upload and	quick installation; Support factory reset ping to
download	restore all settings back to factory default
Diagnostic	Support Ping, ARP table and DDM information
Enhanced Storm	prevents traffic on a LAN from being disrupted
Control*	by a broadcast, multicast, or unicast storm on
ECN	one of the physical interfaces
ECN	Complies with IEC 61375-3-4 (ECN) standard. The support of Ethernet Consist Network allows
	interconnection between end devices located in
	single consist of train and interoperability with
	IEC61375-2-5 (TBN).
L3Lite/L3/ETBN**	Lantech OS3 are optional upgradable to L3 Lite/
L3Lite/L3/ETBN**	Lantech OS3 are optional upgradable to L3 Lite/ L3 or ETBN communication protocols for future
L3Lite/L3/ETBN**	L3 or ETBN communication protocols for future expansion. The optional L3Lite includes editable
L3Lite/L3/ETBN**	L3 or ETBN communication protocols for future expansion. The optional L3Lite includes editable routing table, VRRP, Router-on-a-stick, Inter-
L3Lite/L3/ETBN**	L3 or ETBN communication protocols for future expansion. The optional L3Lite includes editable routing table, VRRP, Router-on-a-stick, Inter-VLAN routing. Optional ETBN complies with
L3Lite/L3/ETBN**	L3 or ETBN communication protocols for future expansion. The optional L3Lite includes editable routing table, VRRP, Router-on-a-stick, Inter-VLAN routing. Optional ETBN complies with IEC61375-2-5 ETBN for Train Backbone
L3Lite/L3/ETBN**	L3 or ETBN communication protocols for future expansion. The optional L3Lite includes editable routing table, VRRP, Router-on-a-stick, Inter-VLAN routing. Optional ETBN complies with
	L3 or ETBN communication protocols for future expansion. The optional L3Lite includes editable routing table, VRRP, Router-on-a-stick, Inter-VLAN routing. Optional ETBN complies with IEC61375-2-5 ETBN for Train Backbone Network.
L3Lite/L3/ETBN** Dual Image Firmware	L3 or ETBN communication protocols for future expansion. The optional L3Lite includes editable routing table, VRRP, Router-on-a-stick, Inter-VLAN routing. Optional ETBN complies with IEC61375-2-5 ETBN for Train Backbone Network. Detail SPEC upon request.

*Future release **Optional



ORDERING INFORMATION

All model packages include M12 caps. For Coating add –C to Model Names. For optional bypass add –BT (one pair copper bypass); -BBT (two pairs copper bypass) to model name.

■ TGS-L5408MGTA-54-WVI......P/N: 8361-4933

 $8\ 10/100/1000T + 4\ 1G/2.5G\ Copper\ M12\ X-coded\ EN50155\ OS3\ Managed\ Ethernet\ Switch;\ 16.8V\sim137.5VDC\ dual\ input; -40^{\circ}C\ to\ 70^{\circ}C\ /-40F\sim158F;\ IP54\ housing$

■ TGS-L5408MGTA-54-WVI-BT......P/N: 8361-4934

 $8\,10/100/1000T + 4\,1G/2.5G$ Copper M12 X-coded EN50155 OS3 Managed Ethernet Switch; $16.8V\sim137.5VDC$ dual input; $-40^{\circ}C$ to $70^{\circ}C$ /- $40F\sim158F$; IP54 housing; one pair copper bypass

■ TGS-L5408MGTA-54-WVI-BBT......P/N: 8361-4935

 $8\ 10/100/1000T + 4\ 1G/2.5G\ Copper\ M12\ X-coded\ EN50155\ OS3\ Managed\ Ethernet\ Switch;\ 16.8V-137.5VDC\ dual\ input; \\ +40^{\circ}C\ to\ 70^{\circ}C\ /-40F-158F;\ IP54\ housing;\ two-pairs\ copper\ bypass$

OPTIONAL ACCESSORIES

Software package

OS3 – L3L...... P/N: 9000-114

OS3 software platform with Layer 3 Lite functions (please check Lantech software data sheet for details)

OS3 – IEC61375-2-5 P/N: 9000-115

OS3 software platform with IEC-61375-2-5 ETBN (Ethernet Train Backbone Networks) function incl. L3L (please check Lantech software data sheet for details)

OS3 – L3...... P/N: 9000-116

OS3 software platform with Layer 3 functions incl. IEC61375-2-5 and L3L (please check Lantech software data sheet for details)

M12 Connector & Cable

Connector

■ ECONM12-04A(F)-C-180 4 pin M12 (Female) A-coded 180 degree crimp type connector for power supply ■ ECONM12-08A(M)-180 8 pin M12 (Male) A-coded 180 degree crimp type connector for reset/console/USB

■ ECONM12-05A(M)-C-180 5 pin M12 (Male) A-coded 180 degree crimp type connector for DI/DO

■ ECONM12-08X(M)-SPEEDCON 8 pin M12 (Male) X-coded 180 degree crimp type connector for data, Ethernet CAT6A (10G), shielded, SPEEDCON

Cable

■ ECONM12-4P(F)1.5M CABLE 4 pin M12 (Female) A-coded 90 degree cable for power supply, 150cm
■ ECONM12-08M2-CONSOLE 8 pin M12 (Male) A-coded 180 degree to RS232 cable for console, 150cm
■ ECABM12X83MSTP 8 pin M12 (Male) X-coded 180 degree RJ45 STP cable for data, shielded, 300cm

Others

■ USB adapter 8pin M12 (Male) A-coded 180 degree M12 to USB 2.0 interface adapter, 8cm

Lantech Communications Global Inc.

www.lantechcom.tw info@lantechcom.tw

© 2020 Copyright Lantech Communications Global Inc. all rights reserved. The revise authority rights of product specifications belong to Lantech Communications Global Inc. Lantech may make changes to specification and product descriptions at any time, without notice.